CABLINE®-UA II

Slim design suitable for through-hole solution, shielding and multi-point ground, 0.3 mm pitch, Right angle vertical mating type micro-coaxial connector

Applicable Cable Size:

Micro-Coaxial

for Signal (AWG)

Discrete (AWG)

Twin Coaxial (AWG)

Maximum O.D. (mm) 0.3

45ohm: #42 or smaller


50ohm: #44 or smaller

#39 or smaller

| Product Specifications: | | | | |
|-------------------------|-----------|----------------------|--|--|
| Mating type | | Right angle vertical | | |
| Board Pitch (mm) | | 0.6 | | |
| Wiping Length (mm) | | 0.3 | | |
| Mated size (mm) | Height | 1.37 Max | | |
| | Width | 5.0 + (0.3*?p) | | |
| | Depth | 2.9 | | |
| Pin Counts | Range | Up to 50 | | |
| | Available | 26, 32, 40, 50 | | |

| | Depth | 2.9 | Applicable Standards (Reference Only): |
|-------------|-----------|----------------|---|
| in Counts | Range | Up to 50 | USB 3.1 Gen 1 (5 Gbps) V-By-One HS 1.4 (4 Gbps) |
| III Courits | Available | 26, 32, 40, 50 | HDMI 1.3 (3.4 Gbps) |

^{*} Please inquire for pin counts not listed or outside of the pin count range.

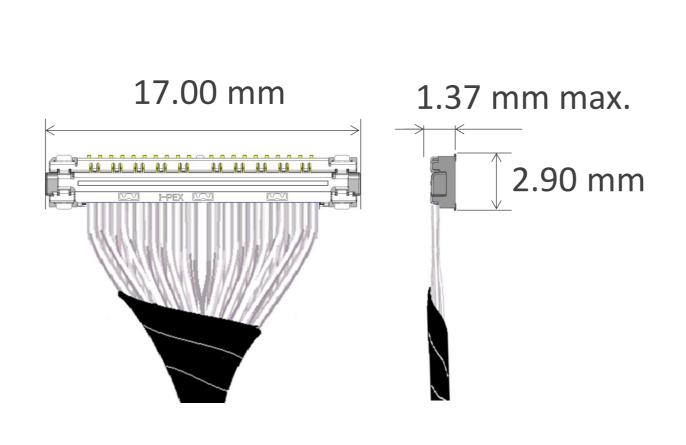



Suitable for small connector spaces

Hinge Component Pass-Through with CABLINE® Harness Assemblies

CABLINE-UA II 40p size is smaller than a one-cent coin.





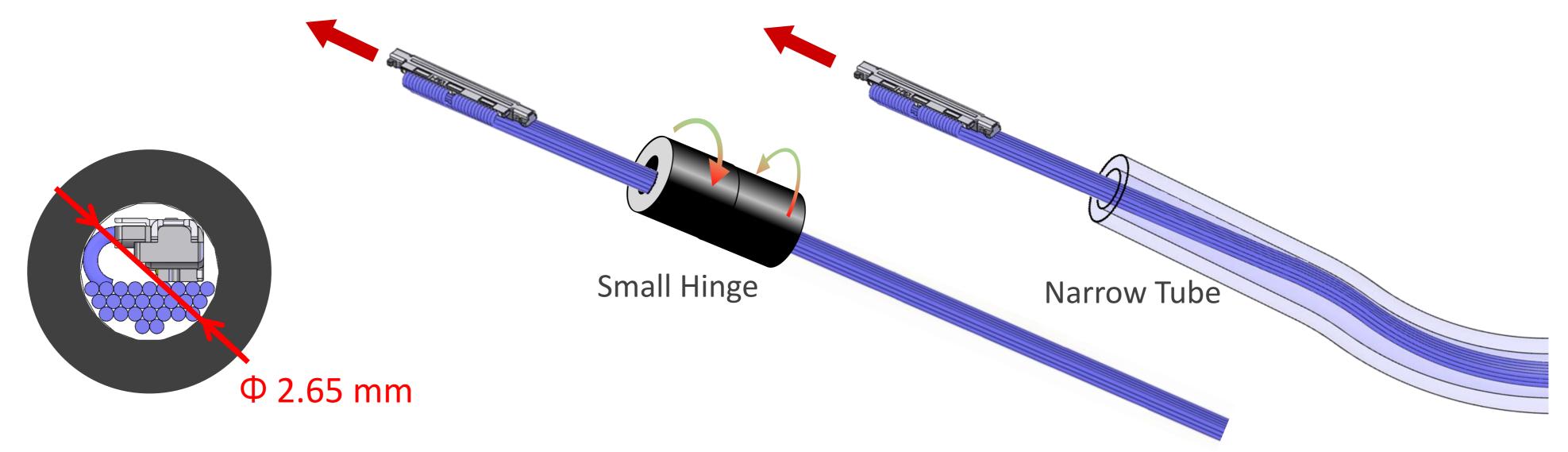


Flexible micro-coaxial cable harness is suitable for small applications with hinge design.

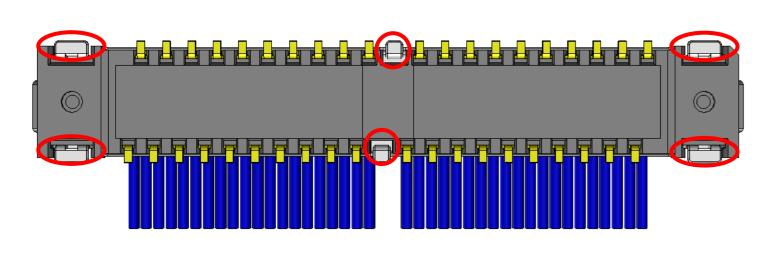
> Slim plug design, suitable for through-hinge assemblies

Simulation Reference Example:

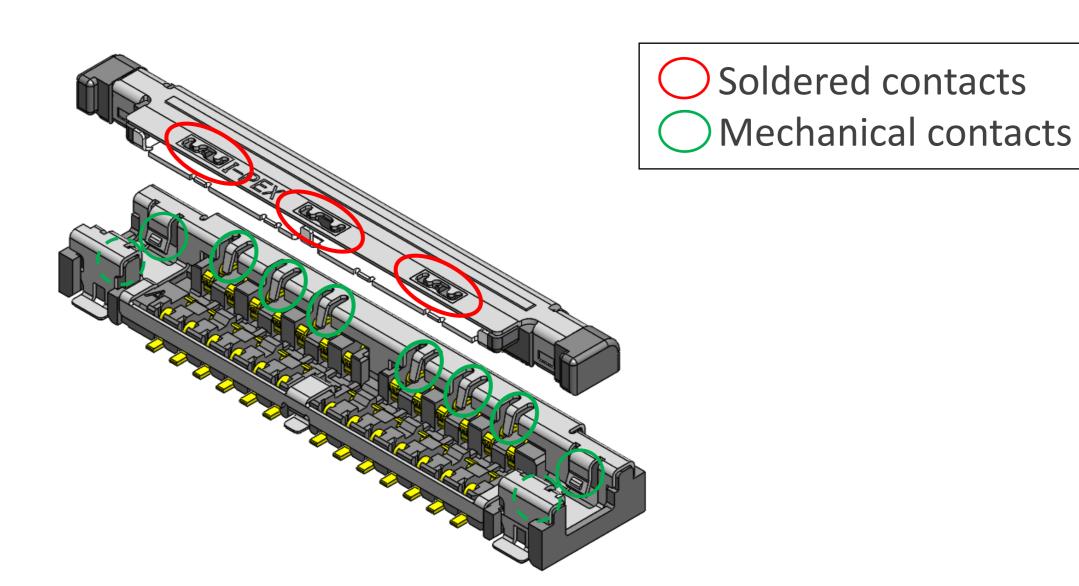
UAII 26p plug with 0.29 mm cable outer diameter harness can go through 2.65 mm inner diameter.



EMI shielding and multi-point ground design



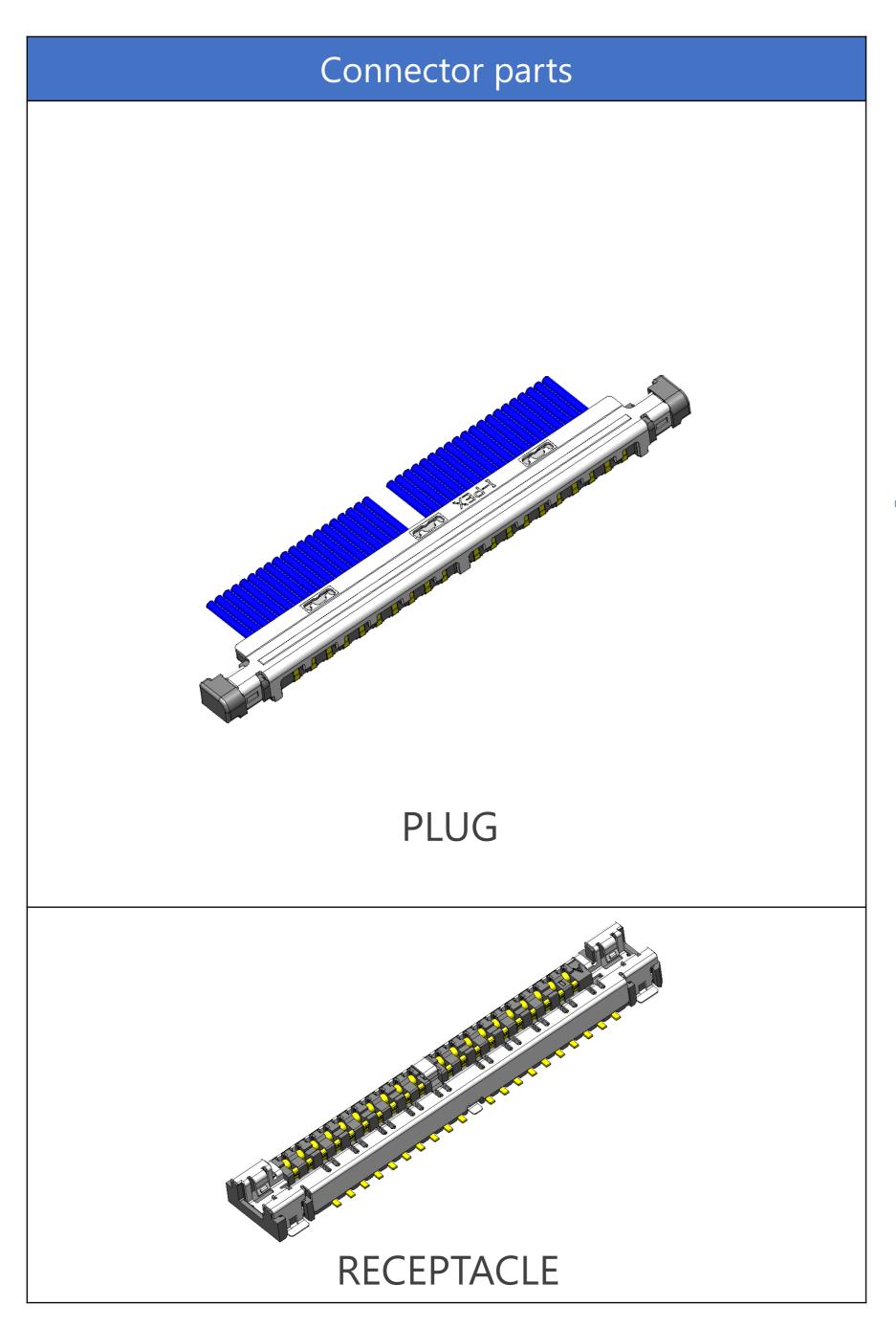
View From Underside

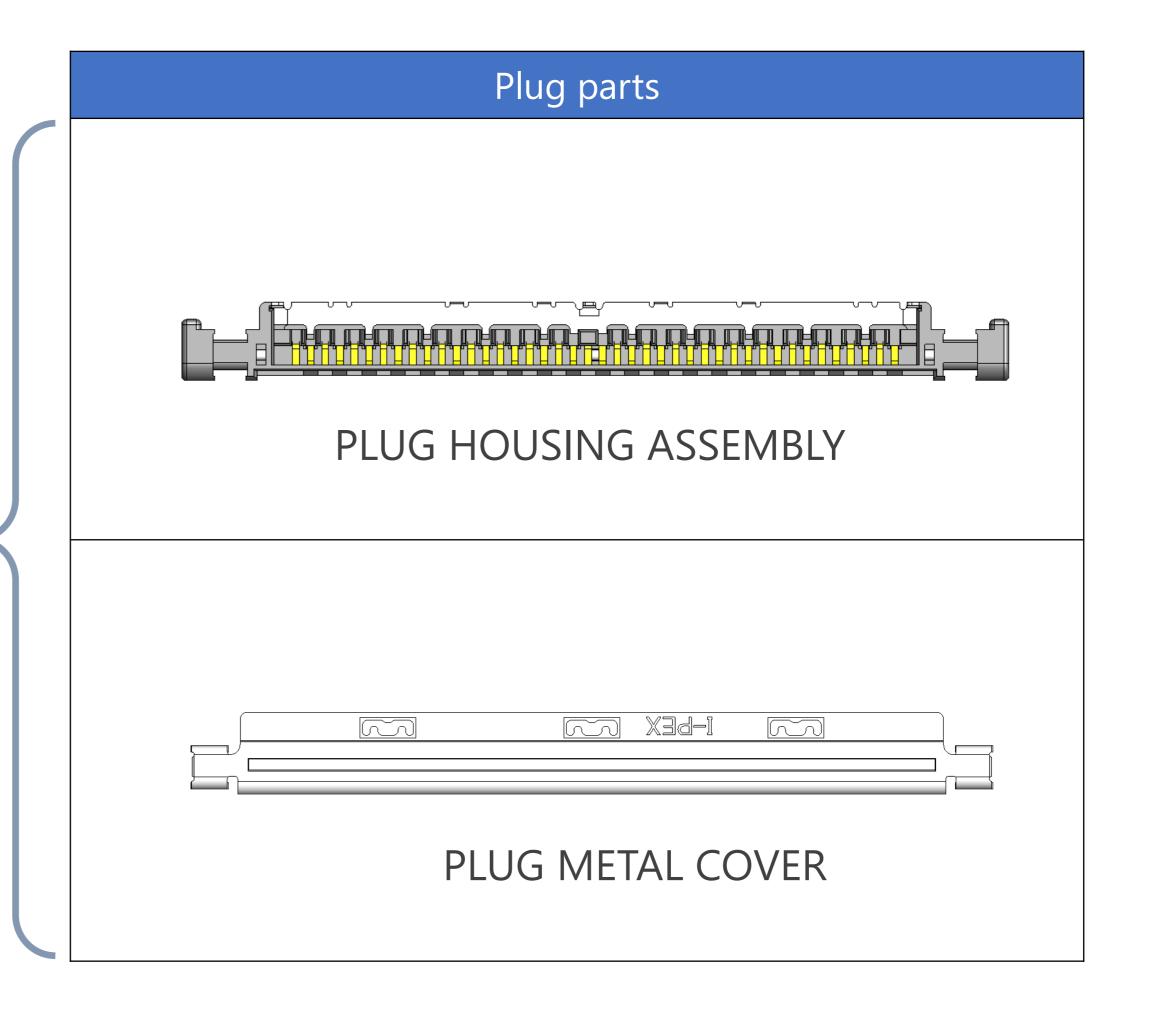




Component Parts Details

Component Parts



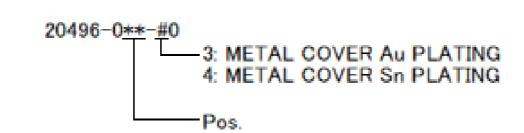


Rev.#



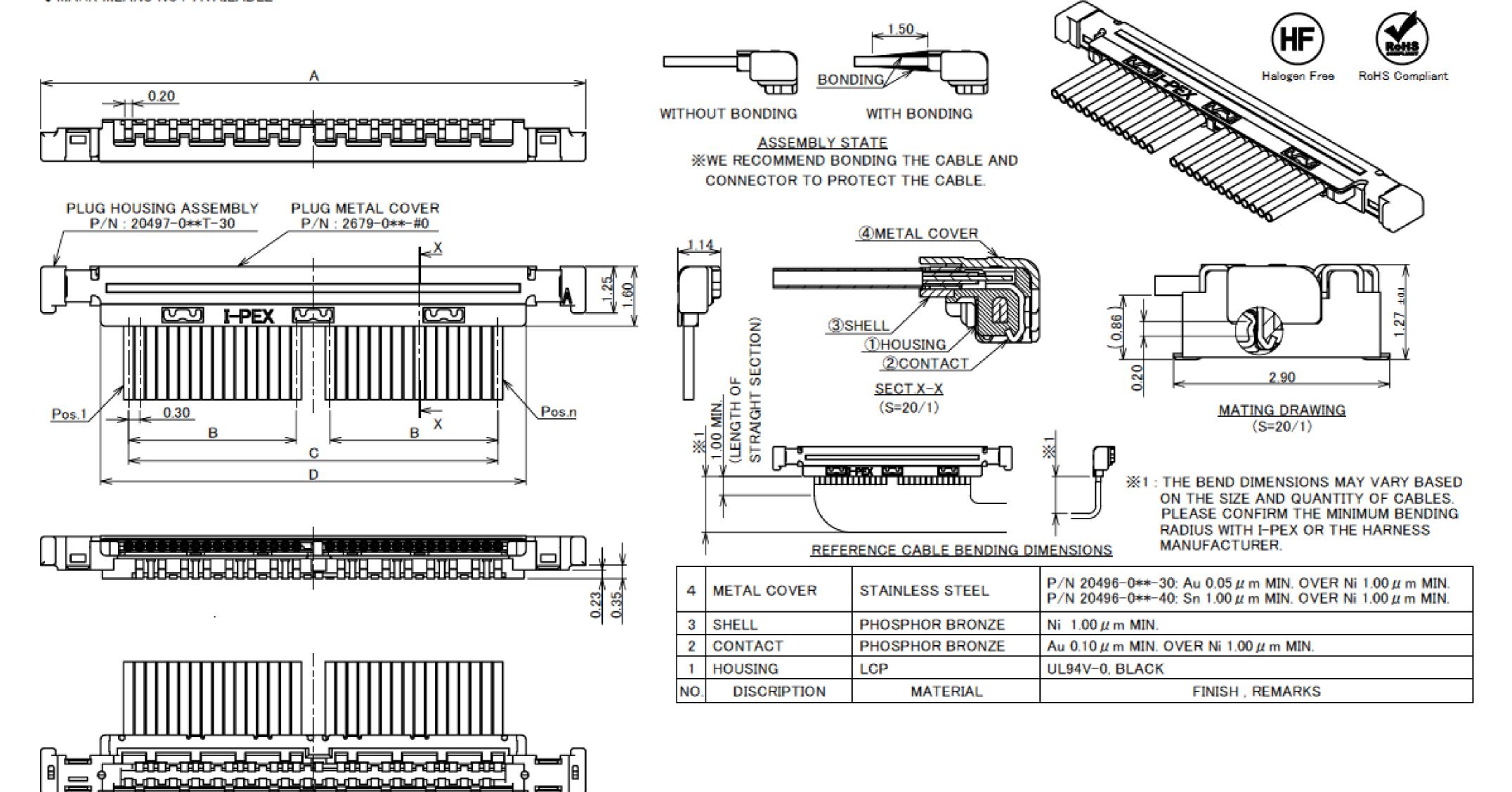
Plug for Cable Assembly

| Red | commended P/ | N | 204 | 96-0 | **-4(| 0 |
|-----|--------------|------|------|------|-------|------|
| | PART No. | POS. | Α | В | С | D |
| | 20496-026-#0 | 26 | 12.8 | 3.6 | 8.1 | 9.6 |
| | 20496-032-#0 | 32 | 14.6 | 4.5 | 9.9 | 11.4 |
| • | 20496-034-#0 | 34 | 15.2 | 4.8 | 10.5 | 12.0 |
| | 20496-040-#0 | 40 | 17.0 | 5.7 | 12.3 | 13.8 |
| | 20496-050-#0 | 50 | 20.0 | 7.2 | 15.3 | 16.8 |



| PART COMBINATION TABLE | | | | |
|------------------------|---------------------|-------------|------------------------|--|
| PLUG CABLE ASSEMBLY | HOUSING ASSEMBLY | METAL COVER | RECEPTACLE ASSEMBLY | |
| 20496-0**-30 | 20407 0*** 20 | 2679-0**-00 | 20498-0**E-3# | |
| 20496-0**-40 | 20497-0**T-30 | 2679-0**-10 | 20498-0**E-4# | |

◆MARK MEANS NOT AVAILABLE



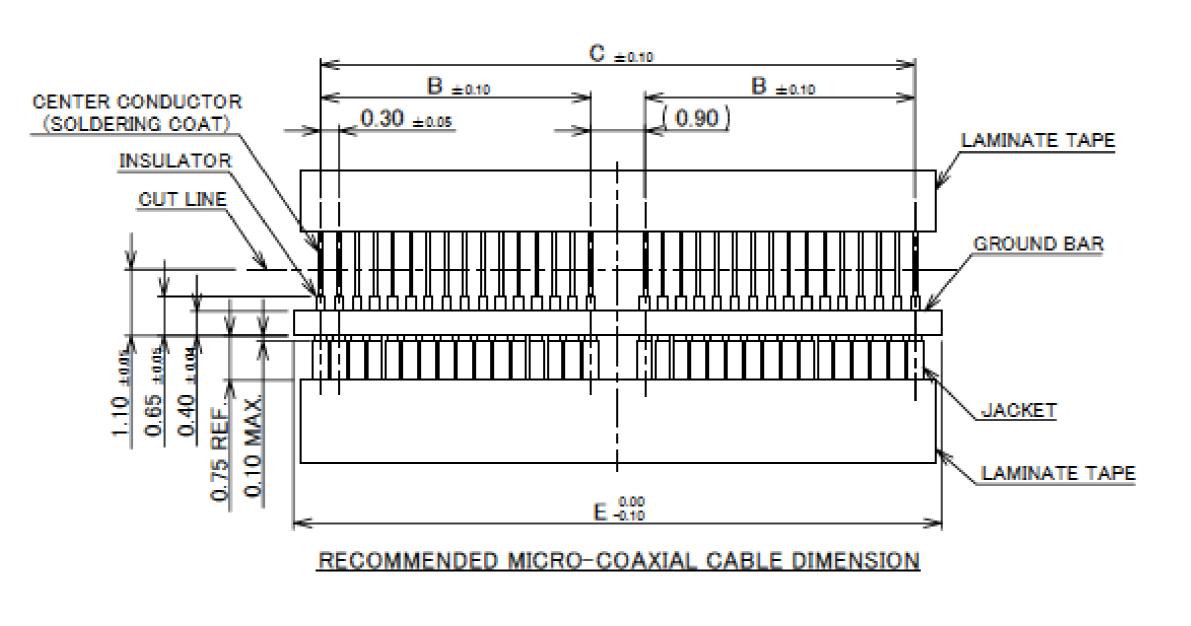
Rev.18

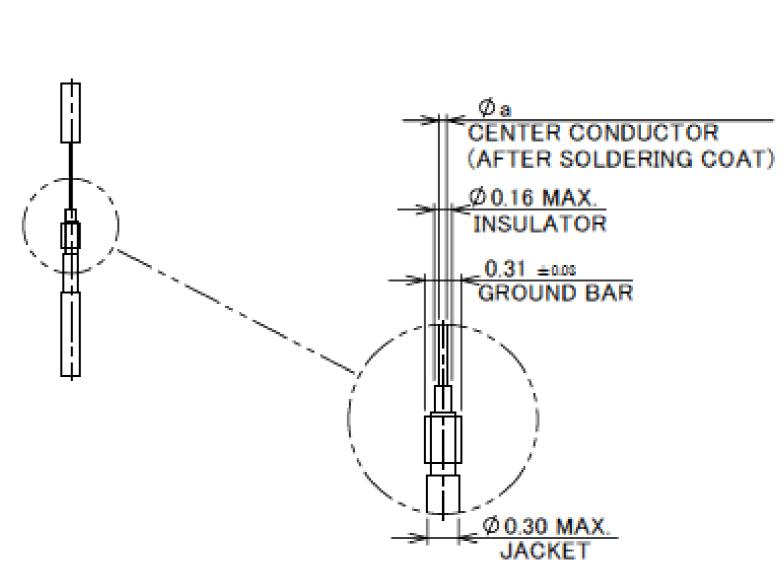
| | PART No. | POS. | В | С | E |
|---|--------------|------|-----|------|------|
| | 20496-026-#0 | 26 | 3.6 | 8.1 | 9.0 |
| | 20496-032-#0 | 32 | 4.5 | 9.9 | 10.8 |
| • | 20496-034-#0 | 34 | 4.8 | 10.5 | 11.4 |
| | 20496-040-#0 | 40 | 5.7 | 12.3 | 13.2 |
| | 20496-050-#0 | 50 | 7.2 | 15.3 | 16.2 |

[♦] MARK MEANS NOT AVAILABLE

MICRO-COAXIAL CABLE DIMENSION

| | а |
|-----|---------|
| #42 | Ø 0.075 |
| #44 | Ø 0.063 |
| #46 | Ø 0.048 |





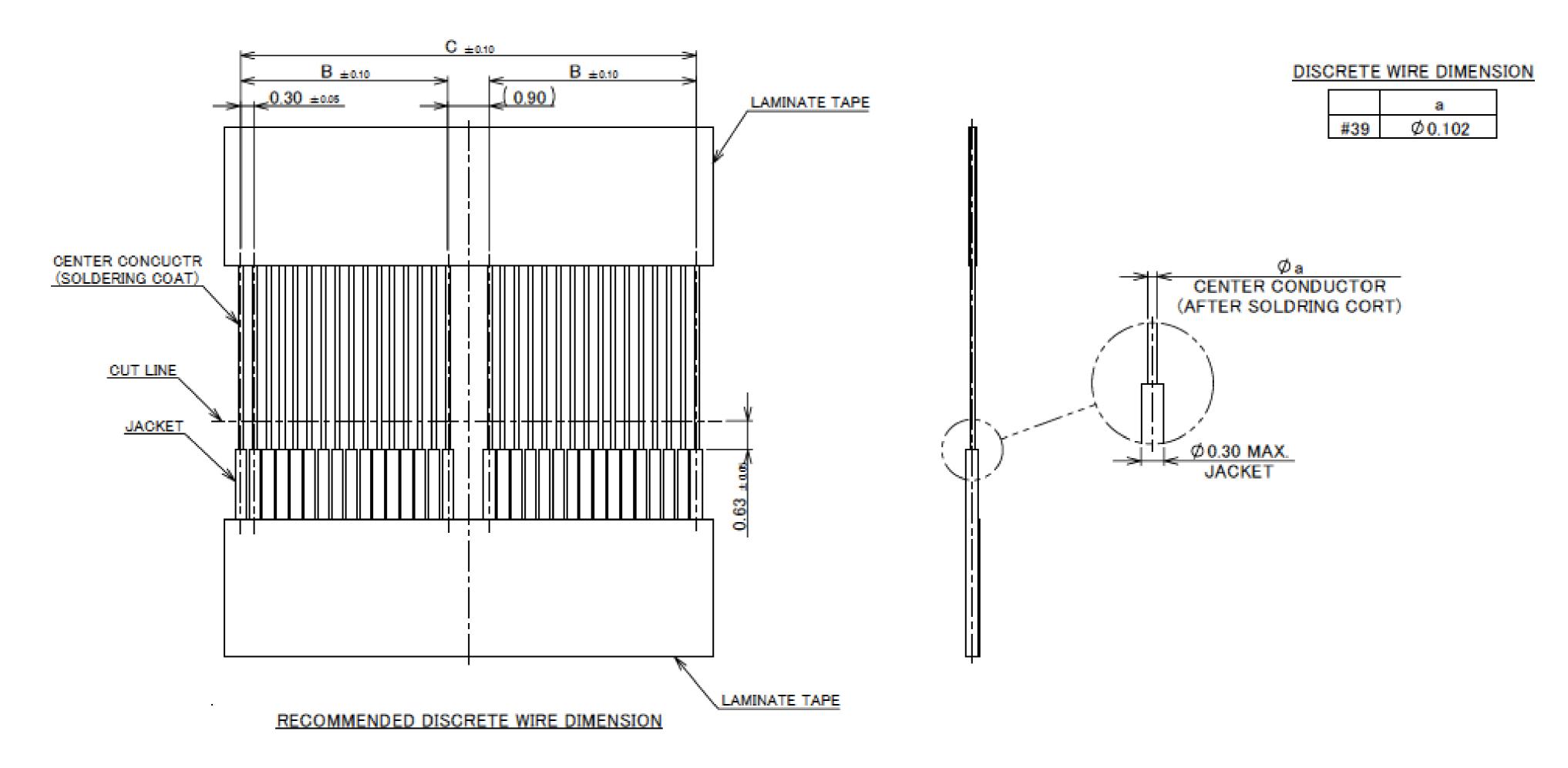




Plug for Cable Assembly

| | PART No. | POS. | В | С |
|---|--------------|------|-----|------|
| | 20496-026-#0 | 26 | 3.6 | 8.1 |
| | 20496-032-#0 | 32 | 4.5 | 9.9 |
| • | 20496-034-#0 | 34 | 4.8 | 10.5 |
| | 20496-040-#0 | 40 | 5.7 | 12.3 |
| | 20496-050-#0 | 50 | 7.2 | 15.3 |

[♦] MARK MEANS NOT AVAILABLE

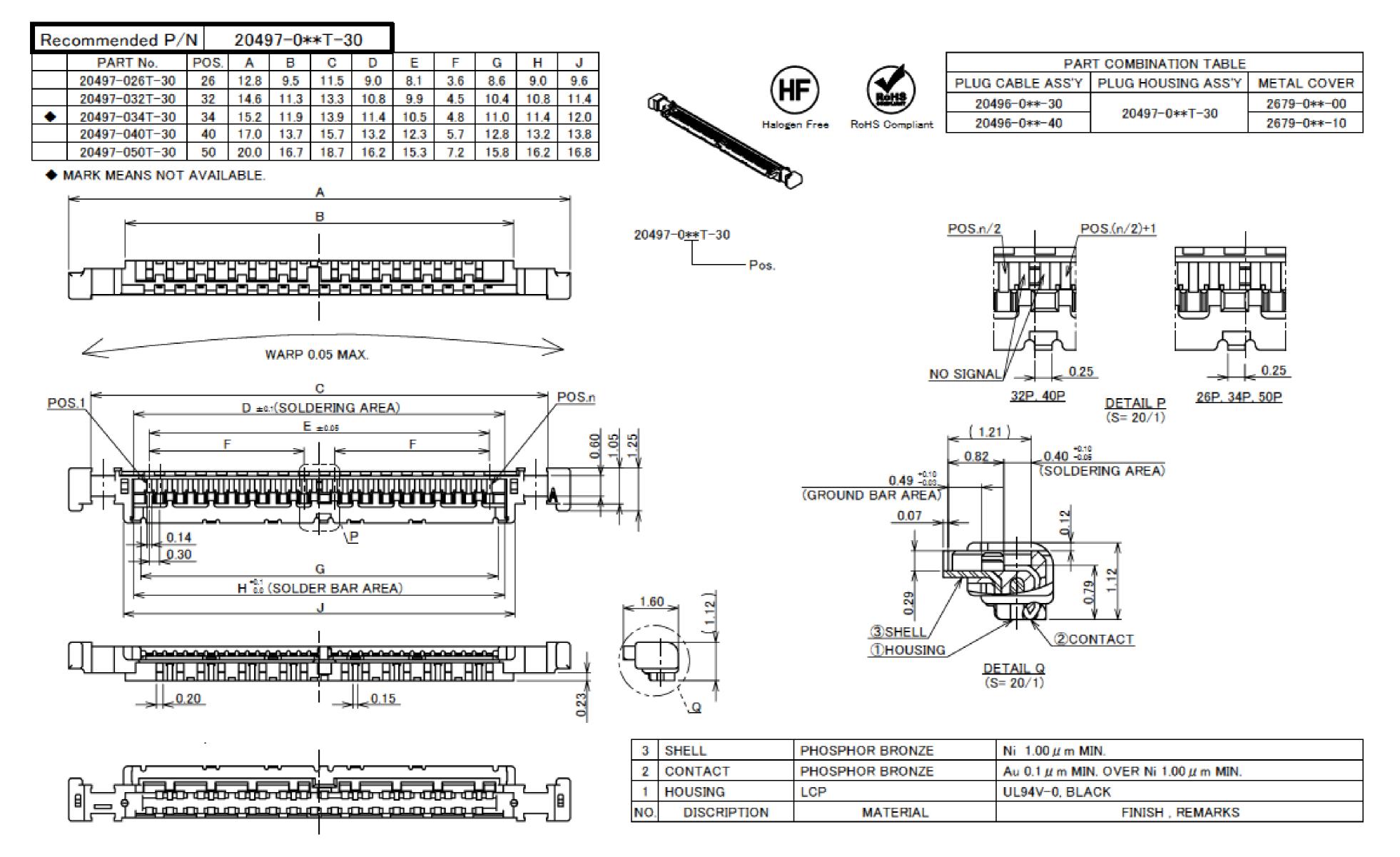


Rev.18

| ITEMS | SPECIFICATION | | |
|--|---|--|--|
| APPLICABLE CABLE | MICRO-COAXAL CABLE: AWG# 46, 44, 42 DISCRETE WIRE: AWG# 39 | | |
| RATING VOLTAGE | 50V AC (PER CONTACT PIN) XTHIS IS THE RATED VOLTAGE OF THE CONNECTOR. PLEASE NOTE THAT THE RATED VOLTAGE MAY VARY IN THE HARNESS DEPENDING ON THE CABLES USED. | | |
| RATING AMPERAGE (FOR CONTACT) | 0.50A AC/DC [AWG#39] (PER CONTACT PIN / UP TO 10 CONTACTS) 0.15A AC/DC [AWG#46] 0.19A AC/DC [AWG#44] 0.20A AC/DC [AWG#42] | | |
| OPERATING TEMPERATURE | 233~358K(-40°C~+85°C) | | |
| OPERATING HUMIDITY | 85% MAX.(NON-CONDENSING) | | |
| CONTACT RESISTANCE | INITIAL: 450mohm MAX.(AWG#39) 700mohm MAX.(AWG#42) 1080mohm MAX.(AWG#44) 1880mohm MAX.(AWG#46) AFTER TEST: ∠40mohm MAX. | | |
| GROUND CONTACT RESISTANCE | INITIAL: 100mohm MAX. / AFTER TEST: ∠140mohm MAX. | | |
| INSULATION RESISTANCE | INITIAL: 100Mohm MIN. / AFTER TEST: 100Mohm MIN. | | |
| DIELECTRIC WITHSTANDING VOLTAGE AC100V 1min | | | |
| DURABILITY | 20 CYCLES | | |
| MATING FORCE (INITIAL / 20 CYCLES) | 26P : 28.0N MAX. 32P : 34.5N MAX. 40P : 40.0N MAX. 50P : 50.0N MAX. | | |
| 26P: 3.0N MIN. 32P: 3.0N MIN. 40P: 3.0N MIN. 50P: 3.0N MIN. | | | |
| CABLE RETENTION FORCE | 15.0N MIN. (AWG# 44) | | |
| PRODUCT SPECIFICATION | PRS-1469 | | |
| TEST REPORT | TR-09032 | | |
| INSTRUCTION MANUAL | HIM-09006 | | |
| ASSEMBLY MANUAL | ASM-09004 | | |
| APPEARANCE CRITERIA No. | QLS-A*** | | |



Plug Housing Assembly

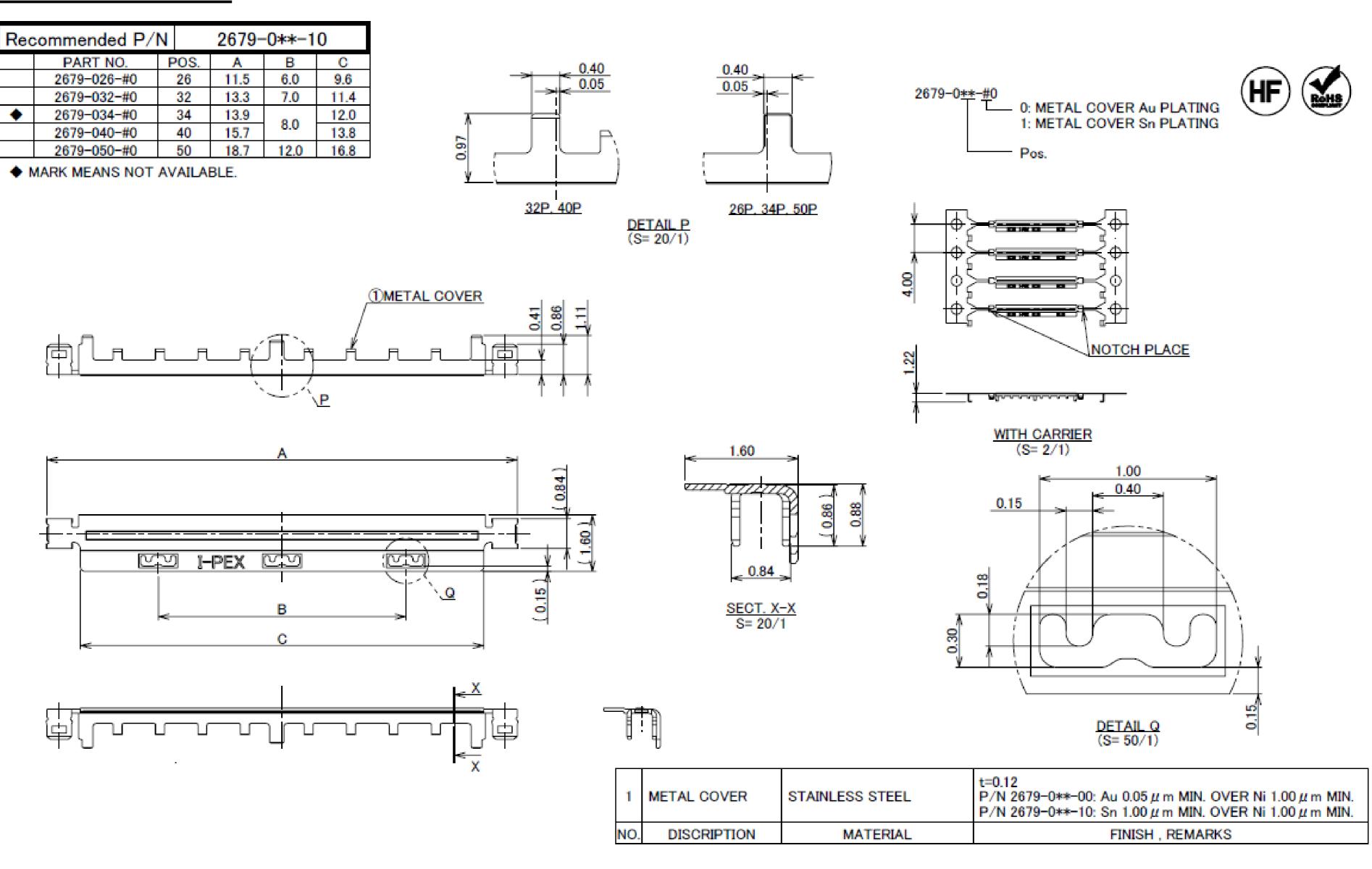


NOTES

- 1. THIS PART IS ASSEMBLED METAL COVER (P/N 2679-0**-#0)
- AFTER SOLDERED THE COAXIAL CABLE, AND IT BECOMES P/N 20496-0**-#0.
- 2. PRODUCT SPECIFICATION: DOCUMENT No. PRS-1469 ASSEMBLY MANUAL: DOCUMENT No. ASM-09004

Rev.13

Plug Metal Cover



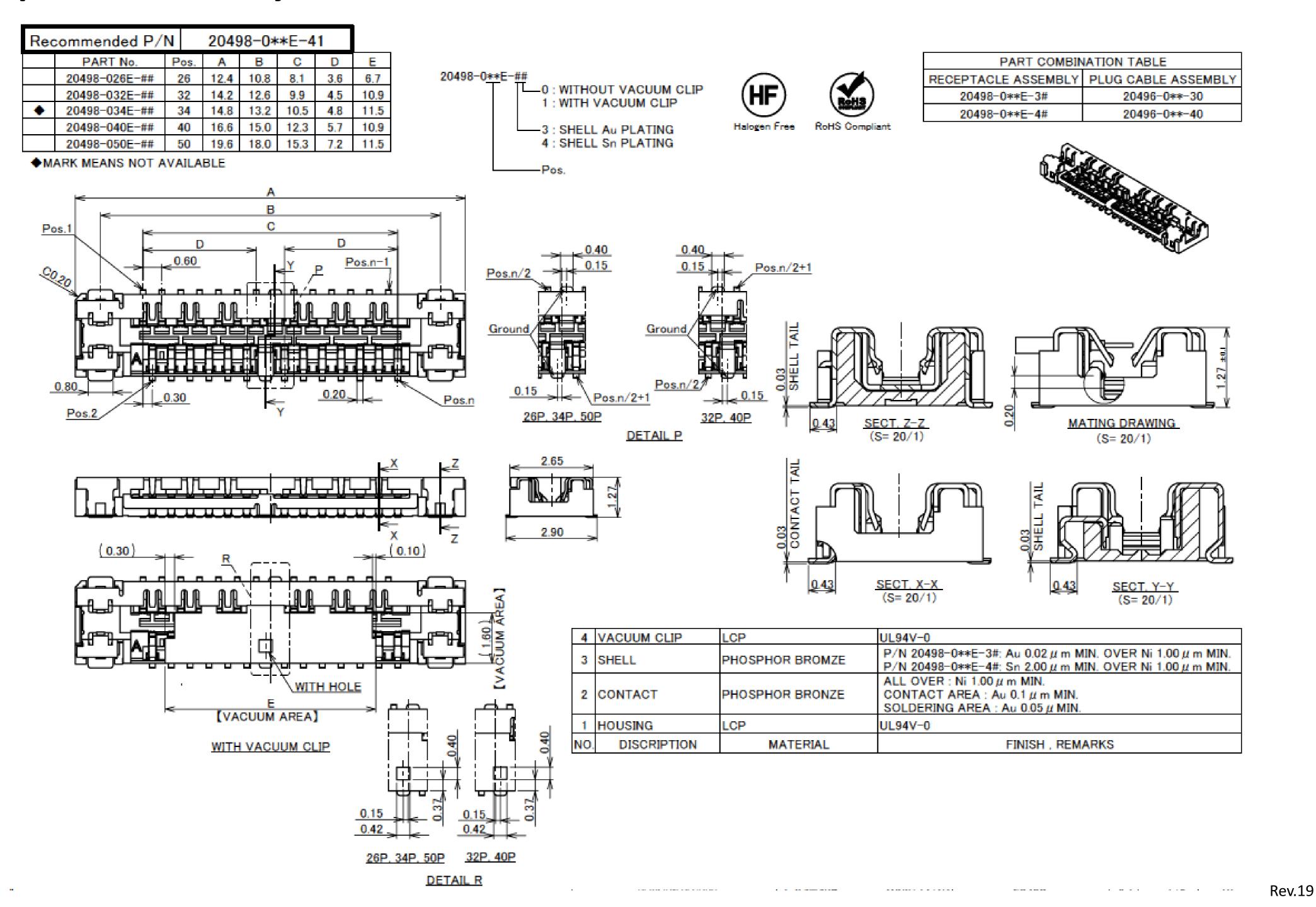
NOTES

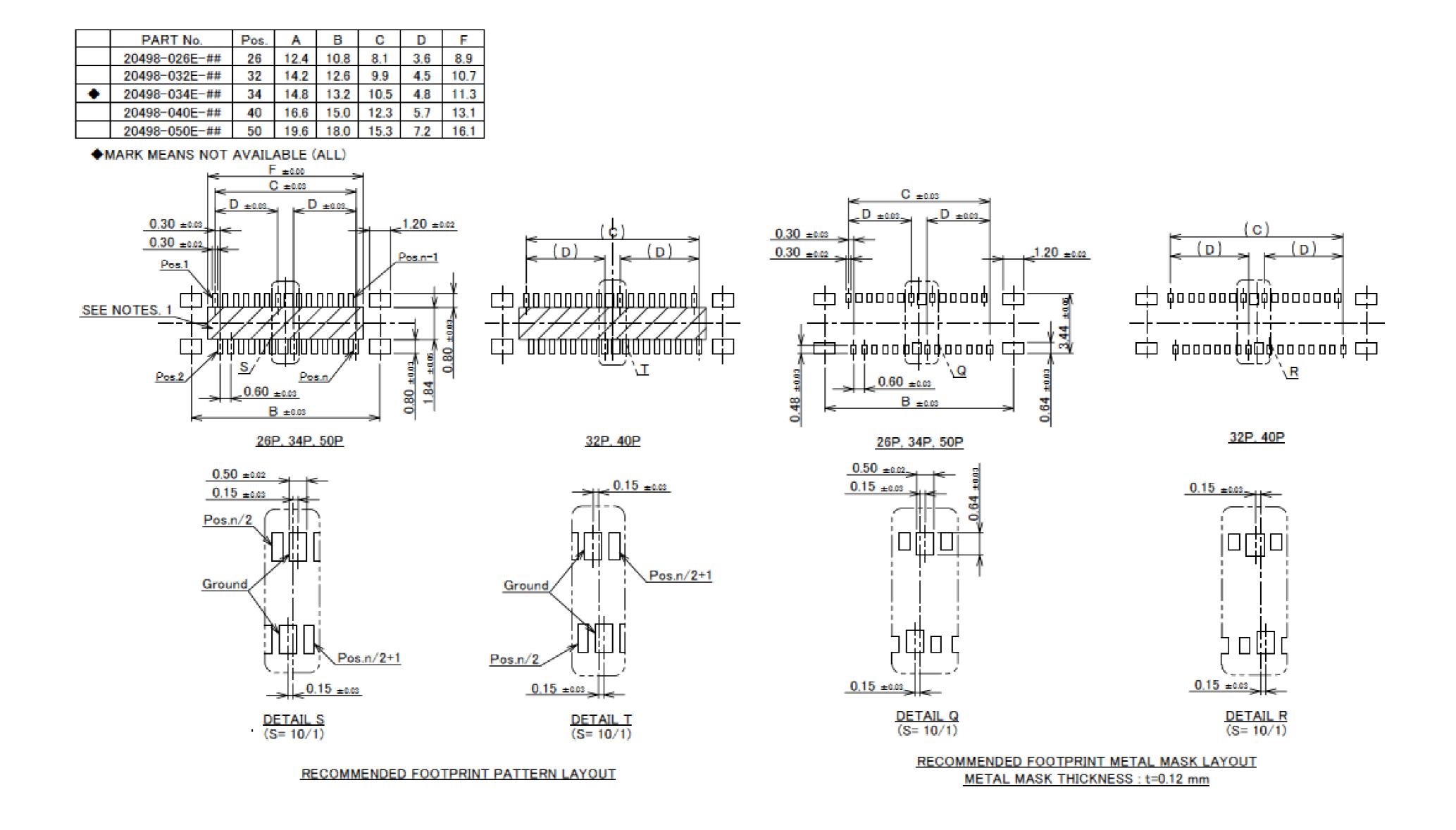
- 1. APPLICABLE PLUG HOUSING ASS'Y
- P/N 20497-0**T-30
- DOCUMENT No. ASM-09004 ASSEMBLY MANUAL:

2. PRODUCT SPECIFICATION: DOCUMENT No. PRS-1469

Rev.8

Receptacle Assembly



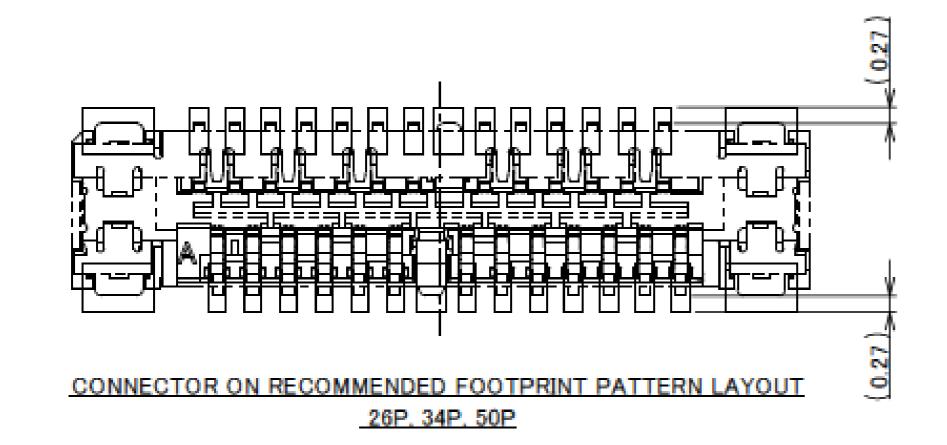


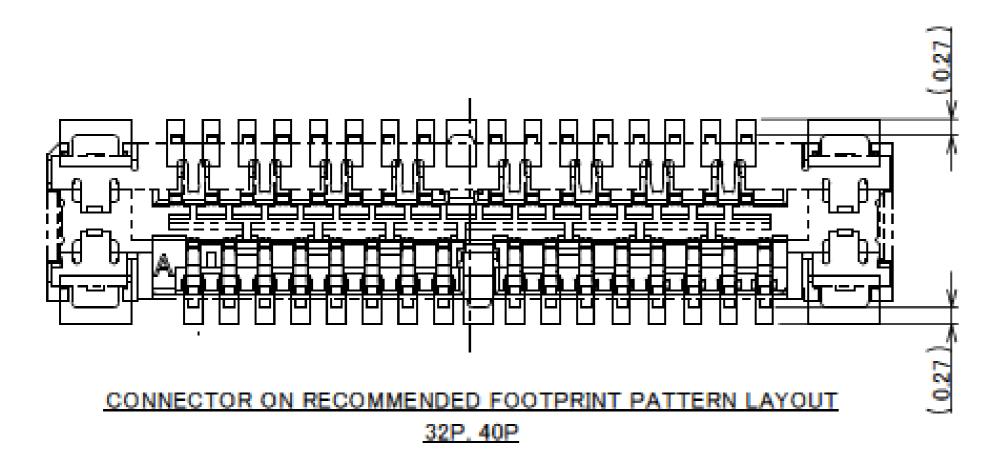
NOTES.

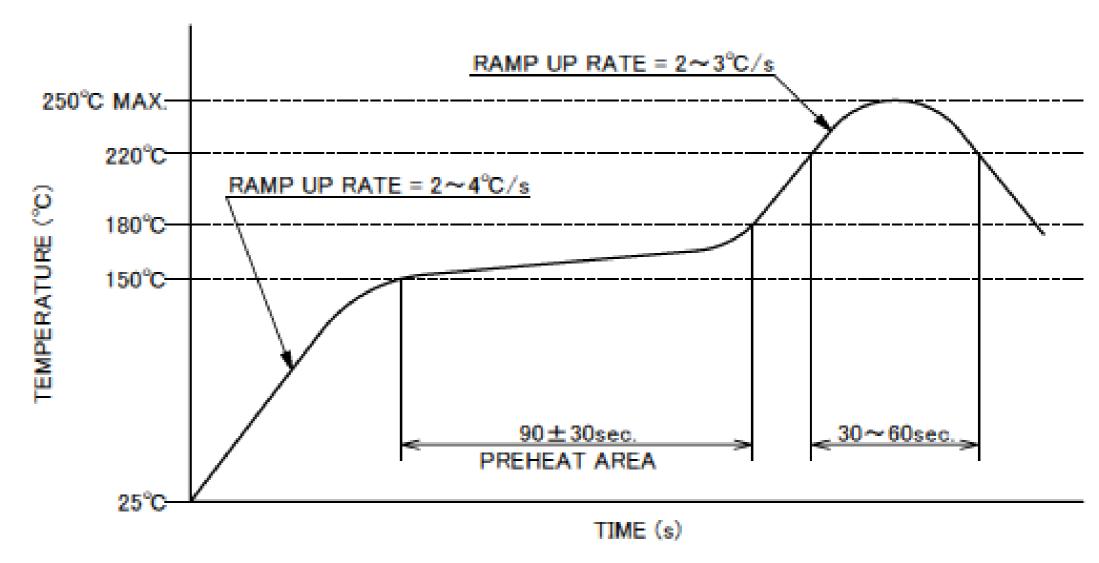
1. SOLDER RESIST MUST BE APPLIED TO THIS AREA

I-PEX

Receptacle Assembly







REFLOW TEMPERATURE PROFILE
SENJU METAL INDUSTRY CO., LTD.: M705-SHF(Sn96.5 Ag3.0 Cu0.5)

Rev.19

| ITEMS | SPECIFICATION | |
|--------------------------------------|--|--|
| APPLICABLE CABLE | MICRO-COAXIAL CABLE : AWG# 46 , 44 , 42 DISCRETE WIRE : AWG# 39 | |
| RATING VOLTAGE | 50V AC (PER CONTACT PIN) | |
| RATING AMPERAGE (FOR CONTACT) | 0.50A AC/DC [AWG#39] (PER CONTACT PIN / UP TO 10 CONTACTS) 0.20A AC/DC [AWG#42] 0.19A AC/DC [AWG#44] 0.15A AC/DC [AWG#46] ※ TESTING BY A REAL MACHINE IS RECOMENDED BECAUSE TEMPERATURE RISE MAY AFFECTED BY ACTUAL SITUATION | |
| OPERATING TEMPERATURE | 233~358K(−40°C~+85°C) | |
| OPERATING HUMIDITY | 85% MAX.(NON-CONDENSING) | |
| CONTACT RESISTANCE | INITIAL: 450mohm MAX.(AWG#39) 700mohm MAX.(AWG#42) 1080mohm MAX.(AWG#44) 1880mohm MAX.(AWG#46) AFTER TEST: △40mohm MAX. | |
| GROUND CONTACT RESISTANCE | INITIAL: 100mohm MAX. / AFTER TEST: ∠40mohm MAX. | |
| INSULATION RESISTANCE | INITIAL: 100Mohm MIN. / AFTER TEST: 100Mohm MIN. | |
| DIELECTRIC WITHSTANDING VOLTAGE | AC100V 1min | |
| DURABILITY | 20 CYCLES | |
| MATING FORCE (INITIAL / 20 CYCLES) | 26P : 28.0N MAX. 32P : 34.5N MAX. 40P : 40.0N MAX. 50P : 50.0N MAX. | |
| UNMATING FORCE (INITIAL / 20 CYCLES) | 26P: 3.0N MIN. 32P: 3.0N MIN. 40P: 3.0N MIN. 50P: 3.0N MIN. | |
| COPLANARITY | 0.10MAX | |
| CABLE RETENTION FORCE | 15.0N MIN. (AWG# 44) | |
| PRODUCT SPECIFICATION | PRS-1469 | |
| TEST REPORT | TR-09032 | |
| PACKING STANDARD | 300-697 | |
| INSTRUCTION MANUAL | HIM-09006 | |
| ASSEMBLY MANUAL | ASM-09004 | |
| APPEARANCE CRITERIA No. | QLS-A*** | |




Custom
Connectors
Available






AP series








MINIFLEX® series















EVAFLEX® series

I-PEX, MHF, CABLINE, NOVASTACK, ISH, IARPB, MINIFLEX, EVAFLEX, MINIDOCK and ZenShield are registered trademarks of I-PEX Inc. Please note that the contents in the catalog might be changed without prior notification. I-PEX Inc. assumes no responsibility for any inaccuracies or obligation to update Information on these documents. Please be sure to read and understand the latest "Precautions for Use" and "Instruction Manual" before you use our products. We shall not be responsible for any defects, damages or troubles in case you use our products without following the precautions for use. Please feel free to contact our sales representatives when you use our products for any applications that require very high reliability and safety, or that relate to human life (ex. nuclear power control, aerospace, transportation, medical equipment, safety equipment etc.).

Contact your sales representative or more detailed information.

www.i-pex.com

